963K Track Loader





Engine			Buckets					
Engine Model	Cat® C7.1 A	CERT™	Capacity – General Purpose	2.45 m ³	3.2 yd ³	_		
Engine Power (Maximum) – ISO 14396	165 kW	221 hp	Capacity — Performance Series	2.8 m ³	3.66 yd ³			
Engine Power (Maximum) – ISO 14396 (DIN)		224 hp	Capacity – Multi-Purpose	1.9 m ³	2.48 yd ³			
Net Power (Rated) – ISO 9249/SAE J1349	144 kW	193 hp	Weights					
Net Power (Rated) – ISO 9249/SAE J1349 (DIN)		196 hp	Operating Weight	20 308 kg	44,771 lb	_		

963K Features

Fuel Efficiency

A more fuel efficient Cat C7.1 ACERT engine and Eco Mode combine to give you a 10-30 percent reduction in fuel use.*

Performance

Smarter powertrain management gives you power when you need it and improved implement and steering response.*

Ease of Operation

Cab updates offer added comfort and convenience for operators. New handles and steps make access/egress even easier from the front or the back of the tracks.

Technology

Remote monitoring with Product Link™/
VisionLink® helps you manage your fleet more
effectively and profitably.

*Compared to the 963D.

Contents

Efficiency and Performance	4
Operator Environment	6
Emissions Technology	7
Equipped for the Job	8
Structures	9
Undercarriage	9
Special Arrangements	10
Sustainability	11
Safety	11
Serviceability and Customer Support	12
Specifications	14
Standard Equipment	18
Ontional Equipment	19





A Cat Track Loader is one of the most versatile machines on the job site. Save money and transport time with one rugged machine capable of a multitude of tasks like land clearing, digging, backfilling, grading, truck loading, carrying, spreading materials, slope work, and more. Steel tracks on a crawler loader offer reduced ground pressure and better traction so you can often start the job earlier and work longer than other machines in soft underfoot conditions. The new 963K brings you all of this value, plus improved performance, 10-30 percent better fuel efficiency and additional comfort and safety features for the operator. The 963K meets U.S. EPA Tier 4 Final/EU Stage IV/Korea Tier 4 Final emission standards.







Engine

A Cat C7.1 ACERT engine gives you the power and reliability you need to get the job done. The engine is equipped with a twin turbo, providing faster machine response under load.

Fuel Efficiency/Eco Mode

The more efficient engine and an **Eco Mode** combine to deliver a 10-30 percent reduction in fuel consumption compared to the 963D. Eco Mode automatically reduces engine speed, but maintains selected ground speed under lighter loads. Efficient use of Diesel Exhaust Fluid (DEF) – typically 2.5-3 percent of fuel consumption – provides excellent overall fluid efficiency.

Hydrostatic Drive

A new Electronic Control Module gives you smarter power train management, resulting in smoother implement/steering response and improved steering performance over the previous model. Power reaches the ground more efficiently based on the demands of the application, giving you fast acceleration and shorter cycle times. The electronically controlled Hystat drive uses variable displacement pumps and drive motors to power each track independently, delivering fast acceleration and infinitely variable speed. The operator can command smooth machine turns and counterrotation.

Cooling System

The single unit cooling system incorporates the radiator, air-to-air aftercooler, oil cooler and fan installation. The cooling module is located at the rear of the loader, away from dust and debris stirred up by the bucket while the machine is working. The radiator has 6.5 fins per inch to help reduce plugging. A simple, side-by-side design reduces debris and makes cleaning easier. The fold-down design gives you easy access.

A hydraulic demand fan reduces speed in cooler conditions to conserve power, save fuel and decrease sound levels. An optional reversing fan is available for high debris conditions.



Load-Sensing Hydraulics

Field-proven system senses the load and continuously adjusts hydraulic power to maximize your efficiency. Operators have precise control and the power needed for simultaneous lift, tilt and travel.

Position Sensing Cylinders

Position Sensing Cylinders allow the operator to set lift and tilt kickouts to match the application without leaving the cab. Linkage can be automatically set to specific positions for increased productivity. Advanced automatic features help make start/stop motions smoother, reducing vibration in the cab.

Automatic Kickouts

Standard programmable automatic kickouts provide flexibility and productivity for precise load and dump target heights. Tilt and lift kickouts are easily set by positioning the bucket or attachment and pressing a button on the right-hand control panel in the cab.





Updated cab gives operators added comforts like adjustable armrests and controls, improved air conditioning system and a heated/ventilated seat option. A new LCD operator interface makes it simple to customize machine performance features and to view machine operating and service information.

Excellent visibility to the bucket and all around the machine helps operators work more confidently, and an optional rearview camera enhances safety. Reduced engine noise* makes the environment quieter for the operator and others around the worksite.

Cab-mounted heating/ventilation/air conditioning (HVAC) system gives you more cooling capability, and removes the condenser from under the hood for reduced heat and easier service.

*Compared to the 963D.

Operator Environment

Comfort and productivity

Implement and Steering Controls

- Electro-Hydraulic Implement Controls provide the operator with responsive, smooth and precise control of bucket and lift arms.
- Choose from either joystick or two-lever implement controls to match operator preference or application.
- Speed/steering controls are available as either a joystick or as V-lever and foot pedals.
- A variable throttle control dial lets you use preset engine speeds, customized for operator preference.
- Selectable Electro-Hydraulic maps allow you to set implement response fine, normal, coarse – to match operator preference or application.
- Hydrostatic Drive system provides quick machine travel speed, on-the-go directional changes and counterrotation.







Emissions Technology


Proven, integrated solutions

Emissions reduction technology on the 963K is designed to be transparent, with no action required from the operator. Regeneration runs automatically in the background while you work.

Aftertreatment Technologies

With millions of working hours on hundreds of thousands of units since the Tier 4 Interim/Stage IIIB product introductions, you can be confident in the quality and value of your Tier 4 Final/ Stage IV/Korea Tier 4 Final investment. To meet the reduction in NO_x emissions required by the latest emission standards, Caterpillar engineers added Selective Catalytic Reduction (SCR) to the already proven aftertreatment solution.







Diesel Exhaust Fluid

Selective Catalytic Reduction utilizes Diesel Exhaust Fluid (DEF), which can be conveniently refilled from ground level when you refuel. The system is designed to use one tank of DEF for each tank of fuel (1:1 DEF fill ratio). A gauge on the dash shows your fluid level. Across a variety of applications, the 963K typically has used DEF at a rate of 2.5-3 percent of fuel consumption.

When the machine is turned off, a pump will automatically purge the DEF lines. A symbol on the dash and a light/symbol in the engine compartment indicate when the purge is complete and that it is safe to turn off the electrical disconnect. If the engine/ aftertreatment temperatures are high, a Delayed Engine Shutdown will activate automatically to cool the machine and then purge the lines. For complete aftertreatment information, please refer to your machine's Operation and Maintenance Manual.

Equipped for the Job

Optimize your machine

Buckets

A choice of buckets help you optimize your machine for the work you do. The General Purpose bucket is designed for excellent loadability and long life in applications like hard bank excavating, stripping and stockpile loading. The Multipurpose bucket is designed for versatility, and is ideal for a variety of tasks like loading, stripping, clearing, bulldozing, picking up debris and fine grading. The bucket clamps hydraulically to grip or handle other tough-to-grasp materials.

A new optional Performance Series bucket contributes to your productivity by moving 5-10 percent more material per hour. And for special applications, Caterpillar also offers buckets optimized for applications like waste/landfill and ship hold work.

K Series™ Bucket Tooth Tips

The K Series tooth system stays sharp, holds tight and allows for simple changes. The lower-profile shape maintains optimal sharpness, penetration and digging ability throughout the tip life.

Quick Coupler Ready

Fusion™ Quick Coupler option gives you more versatility by allowing easy use of forks, buckets, etc. from wheel loaders and other Fusion compatible machines.

Ripper

The multi shank ripper adds extra versatility and force to expand the machine's range of applications. The ripper beam has three pockets for holding ripper shanks, and its design allows the machine to rip frozen ground, asphalt and even hard soils or rock. Long shanks deliver more work per pass making the machine more productive.







Structures

Tough and durable

Caterpillar designs track loader structures to handle the impact and twisting forces encountered in the most demanding applications. Slab rails are reinforced with forgings and castings at points of high stress to give you durability and long life. The integrated main frame and loader tower provide a solid mount for durable lift arms, lift cylinders and tilt cylinders. Robust structures throughout the machine are not only designed for term value, but also to support multiple rebuilds.



Undercarriage

Engineered for performance



An oscillating undercarriage decreases ground shock to the machine, giving you increased stability and a smoother ride. Choose Sealed and Lubricated Track undercarriage for aggressive applications like land clearing, side-slopes or rocky terrain. Or, choose SystemOne™ undercarriage that is designed to work and wear as a system for longer life and lower costs in many applications. A choice of track shoe designs and widths help you further optimize your machine for performance and longer life.

Special Arrangements

Purpose-built for performance



963K Waste Handler

Designed and built from the frame up to take on the unique challenges of landfill and transfer station work.

- Specialized guarding, striker bars and seals help protect the machine from impact and airborne debris.
- Final Drive guarding helps prevent wrapping and damage.
- Cooling system is designed for high debris environments, with easy access for cleanout.
- Specialized air handling features help deliver cleaner air to the machine and to the cab.
- Landfill buckets and track options help you optimize your waste handler for the job.

963K SH Ship Hold/Port Handling

Maneuverability, ease of operation and reach make a track loader the ideal machine for quickly removing materials from ship holds.

- Sweep down walls and handle a wide variety of materials.
- Specialized sealing, guards and bumpers help protect key components.
- Added lighting packages help illuminate the work area.
- Specialized implements, like coal buckets and trim blades, help you equip the machine for optimal performance.
- Fusion Quick Coupler option gives you more versatility by allowing easy use of forks, buckets, etc. from wheel loaders and other Fusion compatible machines.
- Lift eyes on the frame and undercarriage are widely spaced for stability during lifting.

Custom Products/Value Packages

Caterpillar offers a variety of custom product options for track loaders, such as wide gauge machines and special guarding packages. Please talk to your Cat dealer about your specific job site needs.

Sustainability

Built for the next generation

- Meets Tier 4 Final/Stage IV/Korea Tier 4 Final emission standards.
- A more fuel efficient engine and Eco Mode combine to give you 10-30 percent better fuel efficiency.*
- Efficient use of Diesel Exhaust Fluid (DEF) gives you excellent overall fluid efficiency.
- Features like the optional Performance Series Bucket and the demand fan help you get more work done with less fuel.
- Quieter engine reduces noise for the operator and others around the job site.
- Major components are built to be rebuilt, eliminating waste and saving you money by giving your loader a second – and even third – life.

*Compared to the 963D.



Safety

Designed with protection in mind





- New handles and steps help operators climb on and off the machine more easily, from the front or the back of the tracks.
- Excellent visibility to the bucket and all around the machine helps operators work more confidently.
- Rear vision camera is available to enhance visibility behind the machine.
- New seat belt indicator gives an alarm and registers fault code through Product Link if the operator fails to buckle up, enhancing job site safety.
- Improved ergonomics, a quieter engine and reduced effort controls help lessen fatigue so operators are better able to remain fresh and focused.



Ease of Service

The 963K is designed to help you take care of routine maintenance and get back to work. Grouped service points are located behind large access doors, and daily grease points are in easy reach at ground level. The tilt cab allows easy access to drive train and hydraulic systems. The cooling system can be accessed from the engine compartment and features a fold-down fan for easy clean-out. A handy bracket at the rear of the machine holds a shovel to help you clean the undercarriage.

The Diesel Particulate Filter in the Clean Emissions Module is designed to work for the life of the engine without needing to clean or replace the filter.

The service mode in the operator display shows you hydrostatic and implement pressure for easier troubleshooting and servicing.

Product Link*/VisionLink

Product Link is deeply integrated into your machine. Easy access to timely information like machine location, hours and event codes via the online VisionLink user interface can help you manage your fleet and reduce operating costs.

*Product Link not available in all areas. Please consult your Cat dealer for details.








Cat EMSolutions (Equipment Management Solutions)

EMSolutions lets you take control of your fleet with a solution specific to your equipment management needs. Comprehensive, technology-enabled equipment management – combined with the knowledge and expertise of your Cat dealer – can provide ways to help you achieve gains that go straight to your bottom line.

- Improve availability
- Reduce owning and operating costs
- Streamline maintenance practices
- Maximize equipment life
- Increase resale value

Consisting of five levels of support, from remote access to equipment data to complete, proactive management of your fleet, **EM**Solutions allows you to choose the amount of support that's right for you.







Renowned Cat Dealer Support

Knowledgeable Cat dealers have a global reputation for providing outstanding sales and service. Maximize your equipment investment with a Customer Support Agreement tailored to meet your business needs. Take advantage of preventive maintenance programs like Custom Track Service, Scheduled Oil Sampling (S·O·S $^{\text{SM}}$) analysis, and guaranteed maintenance contracts. Cat dealers can even help you with operator training to help boost your profits.

When you need repairs, Cat dealers and our unmatched Caterpillar distribution network excel at getting you the right parts you need quickly.

Your Cat dealer can also help you maximize your equipment investment with services like Cat Reman parts and Cat Certified Rebuilds. Remanufactured parts offer you the same warranty and reliability as new parts at a fraction of the cost. A Certified Rebuild gives a "second life" for your machine, incorporating the latest engineering updates so you end up with a like-new track loader and a new machine warranty. Caterpillar strives to provide customers the lowest owning and operating costs over the life of their machine.

Engine			
Engine Model	Cat C7.1 A	CERT	
Emissions	Tier 4 Final/Stage IV/ Korea Tier 4 Final		
Engine Power (Maximum)			
ISO 14396	165 kW	221 hp	
ISO 14396 (DIN)		224 hp	
Net Power (Rated)			
ISO 9249/SAE J1349	144 kW	193 hp	
ISO 9249/SAE J1349 (DIN)		196 hp	
Bore	105 mm	4.13 in	
Stroke	135 mm	5.31 in	
Displacement	7.01 L	427.8 in ³	

- Engine power ratings occur at 1,800 rpm.
- All non road Tier 4 Interim and Final, Stage IIIB and IV and Korea Tier 4 Final diesel engines are required to use only Ultra Low Sulfur Diesel (ULSD) fuels containing 15 ppm (mg/kg) sulfur or less. Biodiesel blends up to B20 (20% blend by volume) are acceptable when blended with 15 ppm (mg/kg) sulfur or less ULSD. B20 should meet ASTM D7467 specification (biodiesel blend stock should meet Cat biodiesel spec, ASTM D6751 or EN 14214). Cat DEO-ULS™ or oils that meet the Cat ECF-3, API CJ-4, and ACEA E9 specification are required. Consult your OMM for further machine specific fuel recommendations.
- Diesel Exhaust Fluid (DEF) used in Cat Selective Catalytic Reduction (SCR) systems must meet the requirements outlined in the International Organization for Standardization (ISO) standard 22241.

Undercarriage		
Track Shoe Type	Double Gro	ouser
Track Shoe Width – Standard	550 mm	21.6 in
Track Shoe Width – Optional	450 mm	17.7 in
Track Rollers – Each Side	7	
Number of Shoes – Each Side	38	
Track on Ground	2542 mm	100 in
Ground Contact Area – Standard Shoe	2.8 m ²	4,340 in ²
Ground Contact Area – Optional Shoe	2.3 m ²	3,565 in ²
Ground Pressure – Standard Shoe	70.9 kPa	10.3 psi
Ground Pressure – Optional Shoe	85.5 kPa	12.4 psi
Grouser Height – Double Grouser	42 mm	1.65 in
Track Gauge	1850 mm	72.8 in

Drive System			
Track Motor	Two, variable bent axis me	e displacement, otors	
Drive System	e System Hydrostatic drive with infinite machine speeds to 10.0 km/h (6.2 mph)		
Drive Pump		e displacement, axial piston	
Track Motor	Two, variable bent axis me	e displacement, otors	
Relief Valve Setting	47 500 kPa	6,890 psi	
Service Refill Capacities			
Fuel Tank	320 L	84.5 gal	
Cooling System	32 L	8.45 gal	
Crankcase (with filter)	16.5 L	4.4 gal	
Final Drives (each)	15 L	4 gal	
Hydraulic Tank	90 L	23.7 gal	
Pivot Shaft	1.8 L	0.5 gal	
DEF Tank	16 L	4.22 gal	
Weights			
Operating Weight	20 308 kg	44,771 lb	
Buckets			
Capacity – General Purpose	2.45 m³	3.2 yd³	
Capacity – Performance Series	2.8 m³	3.66 yd ³	
Capacity – Multi-Purpose	1.9 m³	2.48 yd³	
Bucket Width – General Purpose	2612 mm	102.8 in	
Bucket Width – Performance Series	2712 mm	106.8 in	

Bucket Width - Multi-Purpose

Bucket Cycle Times						
Lift	5.5 seconds					
Power Down	3.7 seconds					
Float Down	2.0 seconds					
Dump at Maximum Height (from full rackback)	1.3 seconds					
Rackback at Maximum Height (from full dump)	1.4 seconds					

Ripper Specifications						
Type	Radial					
Number of Pockets	3					
Overall Width/Beam	1950 mm	76.7 in				
Shank Cross Section	58.5 mm × 138 mm	50 in × 5.4 in				
Ground Clearance	595 mm	23.4 in				
Penetration	295 mm	11.6 in				
Ripping Width	1836 mm	72.3 in				
Cylinders – Bore	114.3 mm	4.5 in				
Cylinders – Stroke	289 mm	11.3 in				
Added Machine Length with Ripper in Transport Position	610 mm	24.0 in				

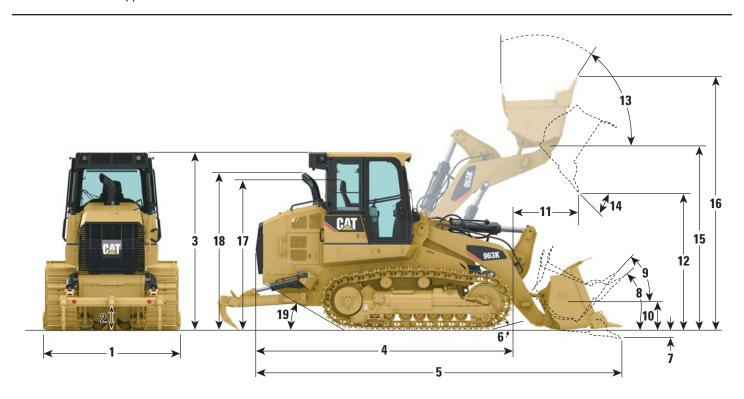
Hydraulic System – Equipment			
Туре	Closed center, load sensing piston		
Output	230 L/min	60.8 gal/min	
Main Relief Valve Setting	27 500 kPa	3,989 psi	

Standards ROPS/FOPS Brakes Cab

- ROPS (Rollover Protective Structure) offered by Caterpillar for the machine meets ROPS criteria SAE J1040 MAY94, ISO 3471:1994 DLV criteria SAE J397B, ISO 3164:1995.
- FOPS (Falling Object Protective Structure) meets SAE J/ISO 3449 APR98 Level II, ISO 3449:1992 Level II DLV criteria SAE J397B, ISO 3164:1995.
- Brakes meet SAE J/ISO 10265 MAR99 ISO 10265:1998.
- The declared dynamic operator sound pressure level is 73 dB(A) when "ISO 6396:2008" is used to measure the value for an enclosed cab. The measurement was conducted at the maximum engine cooling fan speed. The sound level may vary at different engine cooling fan speeds. The cab was properly installed and maintained. The measurement was conducted with the cab doors and the cab windows closed.
- Hearing protection is recommended when operating with an open operator station and cab (when not properly maintained or doors/windows open) for extended periods or in noisy environment.
- The declared exterior sound power level is 108 dB(A) when the value is measured according to the dynamic test procedures and the conditions that are specified in "ISO 6395:2008". The measurement was conducted at the maximum engine cooling fan speed. The sound level may vary at different engine cooling fan speeds.
- The labeled sound power level is 111 dB(A) measured according to the test procedure and conditions specified in 2000/14/EC.

Dimensions

All dimensions are approximate.



1 Overall Machine Width without Bucket:				
With Standard Tracks – 550 mm (21.6 in) Shoes	2400 mm	94.5 in		
With Narrow Tracks – 450 mm (17.7 in) Shoes	2300 mm	90.5 in		
2 Ground Clearance	471 mm	18.5 in		
3 Machine Height to Top of Cab	3325 mm	130.9 in		
4 Length to Front of Track	4943 mm	194.6 in		
5 Overall Machine Length*	7001 mm	275.6 in		
6 Carry Position Approach Angle	15	50		
7 Digging Depth*	138 mm	5.4 in		
8 Maximum Rollback at Ground	43°			
9 Maximum Rollback at Carry Position	50°			
10 Bucket Height in Carry Position	457 mm	18 in		
11 Reach at Full Lift Height and 45° Dump*	1373 mm	54 in		
12 Clearance at Full Lift Height and 45° Dump*	2915 mm	114.8 in		
13 Maximum Rollback, Fully Raised	52	00		
14 Maximum Dump, Fully Raised	53	0		
Grading Angle	63	0		
15 Height to Bucket Hinge Pin	3940 mm	155.1 in		
16 Overall Machine Height, Bucket Fully Raised	5402 mm	212.7 in		
17 Height to Top of Seat with Headrest	2808 mm	110.6 in		
18 Height to Top of Stack	2940 mm	115.7 in		
19 Ramp Angle	29	90		

^{*} With general purpose bucket and extra duty teeth.

Dimensions vary with bucket. Refer to Operating Specifications chart.

Operating Specifications

		General Purpose Bucket		Multi Purpose Bucket			Flush Mounted Teeth	Performance Series Bucket	
Attachments on Bucket Cutting Edge		None	Long Teeth & Segments	Bolt-on Edge	None	Long Teeth & Segments	Bolt-on Edge	Long Teeth	Long Teeth
Bucket Weight	kg	1508	1866	1721	1942	2236	2155	1619	1951
	lb	3,324.5	4,113.8	3,794.1	4,281.3	4,929.5	4,750.9	3,569.2	4,301.1
Rated Load Nominal Heaped§	kg	3958	4214	4214	3216	3388	3440	4214	4712
	lb	8,721.4	9,290.2	9,290.2	7,090	7,469.2	7,583.8	9,290.2	10,387
Rated Capacity Nominal Heaped	m³ yd³	2.3 3.0	2.45 3.2	2.45 3.2	1.9 2.4	2.0 2.6	2.0 2.6	2.45	2.8 3.66
Struck Capacity	m^3 yd^3	2.0 2.61	2.14 2.79	2.14 2.79	1.6 2.09	1.7 2.22	1.7 2.22	2.0 2.61	2.5 3.27
Bucket Width Overall*#	mm	2508	2612	2539	2482	2575	2515	2583	2712
	in	98.7	102.8	99.9	97.7	101.3	99	101.6	106.8
Teeth		none	***	none	none	***	none	***	***
Dimensions and Weights								1	
Overall Height	mm	3325	3325	3325	3325	3325	3325	3325	3325
	in	130.9	130.9	130.9	130.9	130.9	130.9	130.9	130.9
Overall Operating Height*	mm	5402	5402	5402	5308	5308	5308	5402	5402
	in	212.6	212.6	212.6	208.9	208.9	208.9	212.6	212.6
Clearance at 45° Dump	mm	3155	2915	3068	3000	2772	2909	2951	2840
Maximum Lift*	in	124.2	114.7	120.7	118.1	109.1	114.5	116.1	111.8
Reach at 45° Dump Maximum Lift*	mm	1160	1373	1215	1079	1253	1119	1397	1298
	in	45.7	54.1	47.8	42.5	49.3	44	55	51.1
Reach at 45° Dump	mm	1784	1899	1806	1598	1650	1607	1940	1824
2133 mm (84 in) Clearance*	in	70.2	74.8	71.1	62.9	65	63.3	76.4	71.8
Bottom Dump Clearance at 45° Dump Maximum Lift	mm in	_			3450 135.8	3450 135.8	3450 135.8		_
Bottom Dump Reach at 45° Dump Maximum Lift	mm in	_		<u> </u>	627 24.7	627 24.7	627 24.7	_	
Reach with Lift Arm Horizontal and Bucket Level	mm	2289	2604	2386	2346	2622	2447	2601	2604
	in	90.1	102.5	93.9	92.4	103.2	96.4	102.4	102.5
Overall Length – Bucket Level on Ground*	mm	6644	7001	6766	6758	7073	6880	6967	7107
	in	261.6	275.6	266.4	266.1	278.5	270.9	274.3	279.8
Digging Depth*	mm	80	138	115	161	209	191	95	138
	in	3.1	5.4	4.5	6.3	8.2	7.5	3.7	5.4
Full Dump at Maximum Lift*	deg	53	53	53	43	43	43	53	53
Carry Height*	mm	457	457	457	540	540	540	457	457
	in	18	18	18	21.6	21.6	21.6	18	18
Rackback at Carry*	deg	50	50	50	52	52	52	50	50
Rackback at Ground*	deg	43	43	43	45	45	45	43	43
Grading Angle Maximum* Static Tipping Load Minimum*##	deg	63	63	63	63	63	63	63	63
	kg	14 969	14 462	14 685	14 487	14 124	14 208	14 815	14 377
	lb	33,001	31,883.1	32,375	31,938.3	31,138	31,323.3	32,661.5	31,696
Breakout with Tilt Cylinders	N	208 658	203 868	206 184	193 265	189 538	190 769	207 438	185 273
Level at Ground*	lbf	46,908	45,831	46,352	43,447	42,609	42,886	46,634	41,651
Lift Capacity to Full Lift – Bucket Racked*	kg	8803	8479	8609	8382	8152	8203	8703	8394
	lb	19,407	18,693	18,979.57	18,479	17,972	18,084.5	19,186.8	18,505
Lift Capacity at Ground Line – Bucket Racked*	kg lb	19,407 18 574 40,948.6	18 655 41,127	19 031 41,956	18 559 40,915.5	17,972 17,888 39,436.2	18 082 39,863.9	19,186.8 19 300 42,549	18 570 40,940
Shipping Weight without Bucket**	kg	18 418	18 418	18 418	18 473	18 473	18 473	18 418	18 418
	lb	40,605	40,605	40,605	40,726	40,726	40,726	40,605	40,605
Operating Weight with Bucket##	kg	20 308	20 668	20 509	20 786	21 051	20 987	20 408	20 753
	lb	44,771	45,565	45,215	45,825	46,410	46,268	44,992	45,753

^{*} SAE J732 JUN92.
** With 10% fuel. All other fluid compartments full. No operator, no bucket pins.

^{*** 8} bolt-on with replaceable tips.

[#] Width at cutting edge.

^{##} Full fuel, 75 kg (165 lb) operator, standard machine. \$ Calculation based on 1720 kg/m³ (2,900 lb/yd³) of loose dirt.

963K Standard Equipment

Standard Equipment

Standard equipment may vary. Consult your Cat dealer for details.

POWER TRAIN

- Cat C7.1 ACERT diesel engine
- Tier 4 Final/Stage IV/Korea Tier 4 Final certified engine
- Twin turbocharged with ATAAC
- Modular cooling system for engine air intake, oil and water
- Fan radiator, electronically controlled, hydraulically driven, temperature sensing, on demand
- Electro Hydrostatic Control (EHC) for transmission with travel and work modes
- Electric fuel pump
- Water separator
- Air cleaner dry-type, axial seal with integral precleaner and dust ejection system, electronic filter condition indicator
- · Engine mounted aftertreatment
- Muffler, under hood
- Starting aid, glow plug
- · Cat extended life coolant

UNDERCARRIAGE

- Cat Enhanced Sealed and Lubricated Track (ESALT) tracks
- Track guiding guards, end section
- · Track adjuster, hydraulic
- Sprocket rims, with replaceable bolt-on Tough Steel segments
- · Guards, sprocket
- Seven track rollers per side, with two upper carrier rollers, lifetime lubricated
- Idlers, conventional type, lifetime lubricated
- Oscillating track roller frames

ELECTRICAL

- Alternator, 24V, heavy duty brushless
- · Alarm, backup
- · Horn, electric
- Two heavy duty batteries, high output, maintenance free, 1,120 CCA
- · Switch, main disconnect
- Starter, electric (heavy duty, 24V)
- Four halogen lights, two facing forward, roof mounted; two facing rearward integrated into A/C unit

OPERATOR ENVIRONMENT

- · Pressurized, sound suppressed, ROPS/FOPS
- Cab with tinted glass and right side sliding window
- · Air conditioning and heating
- Heater/defroster with automatic temperature control
- Seat, fabric-covered, air suspended adjustable
- Electro hydraulic, seat mounted control levers with faster processing
- · Seat belt, retractable, with indicator on dash
- Electronic Monitoring System with gauges for:
- Engine coolant temperature
- Hydraulic oil temperature
- -DEF level
- -Fuel level
- Mirror, rearview, inside, adjustable
- Radio ready includes 24V to 12V converter, speakers, antenna and two 12V power outlets
- Coat hook
- Storage compartments under left armrest
- Document holder on right console
- Floor mat, rubber, heavy duty
- Windshield washers and wipers, multiple speed front and rear
- Durable metal roof
- Parking brake switch and "brake-on" indicator light
- Fender

OTHER STANDARD EQUIPMENT

- Sound suppression, exterior
- · Z-bar loader linkage
- Load sensing variable displacement implement pump
- Implement cylinders sensors
- Operator programmable lift and tilt
- Engine enclosure with lockable doors
- Radiator core 6.5 fpi, debris resistant
- · Hinged radiator guard and swing out fan
- · Guards, full bottom
- Ecology drains on hydraulic oil tank
- Product Link ready
- Oil sampling valves
- Hoses, Cat XTTM
- HYDOTM Advanced 10

Optional Equipment

Optional equipment may vary. Consult your Cat dealer for details.

POWER TRAIN

- · Radiator fan, demand, reversing
- · Air inlet, precleaner turbine

OPERATOR ENVIRONMENT

- · Cab, deluxe
- Seat, cloth, air suspension, no side-to-side isolator
- Seat, cloth, air suspension, heated, side-to-side isolator
- · Lights and windshield
- -Lights, additional guarded
- -Windshield protection
- Radio, AM/FM/AUX/USB/Bluetooth
- · Easy access package
- Service package, extended

TRANSMISSION

- Transmission control, V-lever
- Transmission control, joystick

UNDERCARRIAGE

- · Guard, idler
- · Guard, idler, ship hold
- Track Groups (38 sections)
- Track Groups (SystemOne)
 - Track, 550 mm (22 in), double grouser, standard
 - Track,450 mm (18 in), double grouser, narrow
- Track Groups (ESALT)
- Track, 450 mm (18 in), double grouser, narrow, ESALT
- Track, 550 mm (22 in), double grouser, ESALT
- Track, 550 mm (22 in), double grouser, center hole, ESALT
- Track, 450 mm (18 in), double grouser, center hole, ESALT
- Track, 450 mm (18 in), single grouser, center hole, extreme service, ESALT
- Track, 550 mm (22 in), single grouser, center hole, extreme service, ESALT
- Track, 550 mm (22 in), single grouser, extreme service, ESALT
- -Track Groups (Heavy Duty)
 - Track, 800 mm (31 in), double grouser, heavy duty

HYDRAULICS

- · Hydraulic oil, biodegradable
- · Hydraulics Packages
 - Hydraulic two valve, two levers
 - Hydraulic three valve, rear, two levers
 - Hydraulic two valve, joystick
 - Hydraulic three valve rear, joystick
 - Hydraulic three valve front, joystick
 - Hydraulic four valve front and rear, joystick

GUARDS

- · Guard, lift cylinders
- Guard, tilt cylinder
- Guard, final drive abrasion 2-piece
- Guard, final drive abrasion 3-piece
- Guard, full length track roller

FUEL SYSTEMS

- · Tank, fuel, fast fill
- Tank, fuel, refueling pump

LINE GROUPS

- · Lines, implement, standard
- Lines, implement, Quick Coupler
- Ouick Coupler Ready

MAINTENANCE AND RELATED ATTACHMENTS

- Sediment pump, fuel tank
- · Oil change system, high speed

OTHER ATTACHMENTS

- · Bucket Packages
- General Purpose, 2.5 m³ (3.25 yd³), package
- General Purpose, 2.5 m³ (3.25 yd³), full edge
- -General Purpose, 2.3 m³ (3.0 yd³), flush pack
- General Purpose, 2.8 m³ (3.66 yd³), Performance Series
- General Purpose, 2.5 m³ (3.25 yd³), heavy duty
- -Landfill, 3.1 m³ (4.1 yd³), heavy duty
- Multi-Purpose, 2.7 m³ (3.5 yd³), landfill, heavy duty
- Multi-Purpose, 1.9 m³ (2.5 yd³), package
- -Multi-Purpose, 1.9 m³ (2.5 yd³), heavy duty package
- · Ripper, multi-shank
- · Hitch, ripper
- · Striker bars, rear
- Counterweight, light, 325 kg (716 lb)
- Counterweight, additional, 305 kg (672 lb)
- · Grade Control, receiver mast

STARTERS, BATTERIES AND ALTERNATORS

- · Cold weather, 120V
- Antifreeze –50° C (–58° F)

ELECTRICAL

Beacon, rotating

SPECIAL ARRANGEMENTS

- Construction Package SystemOne
- Construction Package Enhanced Sealed and Lubricated Track
- Waste Package Enhanced Sealed and Lubricated Track
- Waste Package Extreme Service, Enhanced Sealed and Lubricated Track
- Ship Hold Package Enhanced Sealed and Lubricated Track
- LGP Package Heavy Duty

TECHNOLOGY

- Product Link Satellite
- Product Link Dual

For more complete information on Cat products, dealer services, and industry solutions, visit us on the web at **www.cat.com**

© 2015 Caterpillar

© 2015 Caterpillar All rights reserved

Materials and specifications are subject to change without notice. Featured machines in photos may include additional equipment. See your Cat dealer for available options.

CAT, CATERPILLAR, SAFETY.CAT.COM, their respective logos, "Caterpillar Yellow" and the "Power Edge" trade dress, as well as corporate and product identity used herein, are trademarks of Caterpillar and may not be used without permission.

VisionLink is a trademark of Trimble Navigation Limited, registered in the United States and in other countries.

AEHQ7454 (04-2015)

